## WasteStation CR Compact | Remote



Model: Remote Dewatering Unit		Model: Inlet Station	
Part No.: Components:	F78/060 Dewatering unit and Collection Bin	Part No.: Components:	F79/030 Macerator and Pump

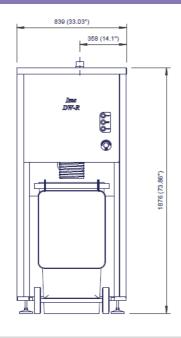
The WasteStation CR combines an inlet station for maceration, pumping system and remote dewatering system. This new unit is intended for integration in a wide variety of kitchen sizes; it is used for the disposal of organic kitchen waste and offers dewatering and waste reduction options where distance, labour or space restrictions are an issue.

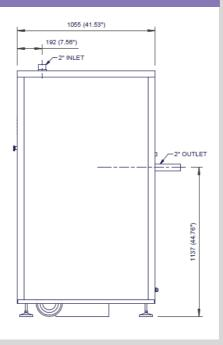
**Food** Waste to Resource

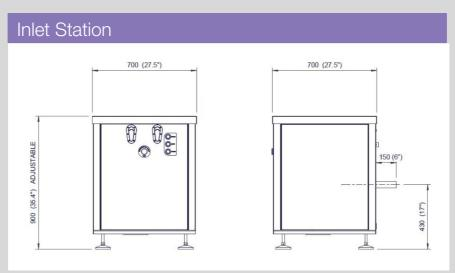


## WasteStation CR - Technical Specification

## Remote Dewatering Unit







Inlet Station	Metric	Imperial	
Electrical supply	3 phase 400v 50hz		
Amps	13.5 amps		
Water supply	1 off ½" cold water supply		
Macerator motor	2.2kW	3HP	
Pump motor	1.1kW	1.5HP	
Pumping Distance	55m	180ft	
Remote Dewater	Metric	Imperial	
Dewater motor	1.1kW	3HP	
Drainage connection	2" outlet		
Self cleaning option	YES		
Water supply	1 off ½" hot / warm water supply		
Amps	5.5 amps		
Drainage connection	2 " UPVC waste connections		